
Mr. Tiger Activity Kit!



MR. TIGER GOES WILD by Peter Brown

A New York Times and IndieBound bestseller! A Parents Magazine Best Children's Book of 2013! A Publishers Weekly Best Children's Book of 2013!

Are you bored with being so proper?

Do you want to have more fun?

Mr. Tiger knows just how you feel.

So he decides to go wild.

But does he go too far?

Caldecott Honor artist Peter Brown's engaging story and expressive artwork lets readers know there's a time and place for everything—even going wild.

- ★ "There's a lot to go wild for in this picture-book celebration of individuality and self-expression.

 Hooray for Mr. Tiger and his wild ways!"—*Kirkus Reviews*, starred review
- ★ "This 'it's okay to be different' story stands out from other picture books on the topic thanks to Brown's delightfully clever illustrations and masterful compositions." —School Library Journal, starred review
 - ★ "Readers who prefer the view from underneath the dinner table will find a kindred soul in Brown's brightly burning character who knows that the wilderness is always waiting, should the need arise."
 —Publishers Weekly, starred review
- ★ "With its skewed humor and untamed spirit this joyous exploration of quasi-reverse anthropomorphism will delight listeners again and again."—Booklist, starred review
 - ★ "This is a book made for storytime The happy ending, almost a reverse of Where the Wild Things Are, includes everyone discovering the fun of being at least a little bit wild."

—Horn Book, starred review



Mr. Tiger Mask

Go wild like Mr. Tiger! Print this page on card stock using a color printer. Cut along the dotted lines. Tie ribbon or elastic cording through the purple circles above the mane to fit the mask to your face. Roar!



Word Scramble

Unscramble the letters to reveal a secret message from Mr. Tiger.




















Mr. Tiger Stick Puppets

Print these three pages on card stock using a color printer. Cut the images along the dotted lines and use tape to affix a craft stick, unsharpened pencil, or chopstick to the back of each of the Mr. Tiger figures. You can do the same with the backdrops, or insert the rectangles in slits along the bottom of each to make them stand on your stage. Create a puppet show of Mr. Tiger's transformation from proper to wild, or create your own adventures!


















Mr. Tiger Matching Game

Print these two pages on card stock using a color printer. Carefully cut the cards on the dotted lines.

Mr. Tiger Matching Game

INSTRUCTIONS: Shuffle the cards. Place the cards face-down on a table or the floor, arranging them in any way you want. Go wild! Players take turns turning over two cards.

If the images on the cards don't match, the player replaces the cards, face-down, where they came from, and the next player takes his/her turn. When the images match, the player keeps the pair of cards, and gets to choose two more cards. The player with the most cards at the end of the game wins!





















